# Analyzing the Governor's FY2025 Budget Recommendations

Bob Schneider, Senior Research Associate Craig Thiel, Research Director Citizens Research Council of Michigan

February 20, 2024



# Citizens Research Council

- Founded in 1916
- Statewide
- Non-partisan
- Private not-for-profit
- Promotes sound policy for state and local governments through factual research – accurate, independent and objective
- Relies on charitable contributions from Michigan foundations, businesses, and individuals
- www.crcmich.org



# Slide deck is available online

- <u>www.crcmich.org</u> and click on EVENTS
- <u>https://crcmich.org/event/analysis-of-governor-whitmers-fy2025-executive-budget</u>



## **Robert Schneider, Senior Research Associate**



- Work Experience
  - 2<sup>nd</sup> period with Citizens Research Council
  - State Budget Office
  - House Fiscal Agency
- Policy Background
  - State budget
  - Human Services
  - Corrections
  - Transportation
- Education
  - B.S. in Economics from Central Michigan University
  - M.A. in Economics from Michigan State University.



### **Craig Thiel, Research Director**



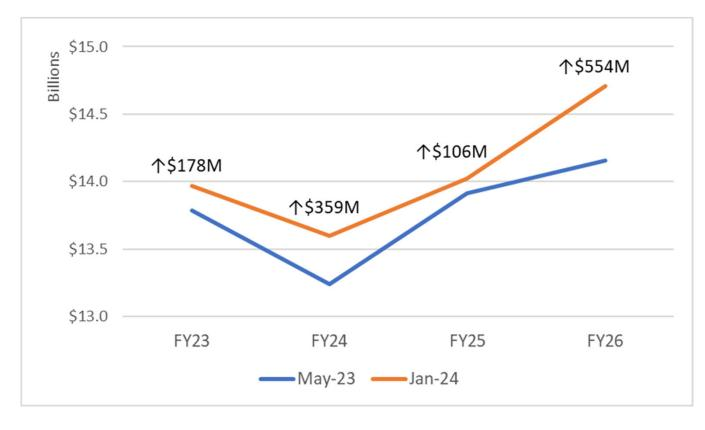
- Work Experience
  - 2006 present: Citizens Research Council
  - 1997 2006: House and Senate Fiscal
  - 1995 1997: Secretary of State
- Policy Background
  - State budget and taxation
  - K-12 education
  - Transportation
  - Inter-governmental relations
- Education
  - MPA, Wayne State University
  - BA, Kalamazoo College



# The Big Picture: Revenue Situation Facing the Governor



### January Revenue Estimates – General Fund



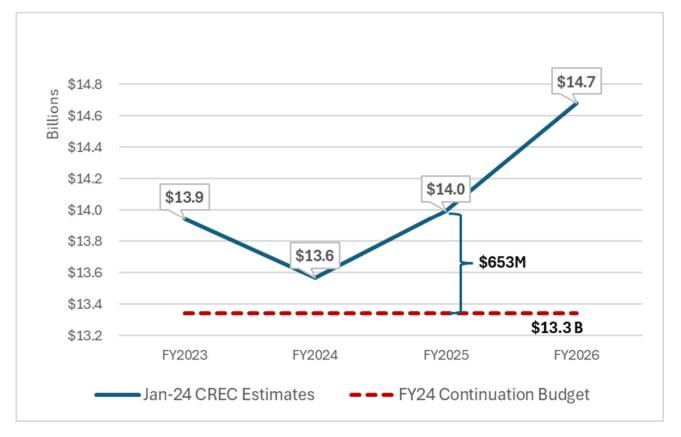
<sup>•</sup> GF/GP revenue estimates up somewhat

- FY23: up 1.3%
- FY24: up 2.7%
- FY25: up 0.6%
- FY26: up 3.9%
- FY26 revenue includes \$550M coming back to GF/GP from Corporate Income Tax

Source: January 2024 CREC Final Summary.



### GF/GP Ongoing Surplus Around \$650M

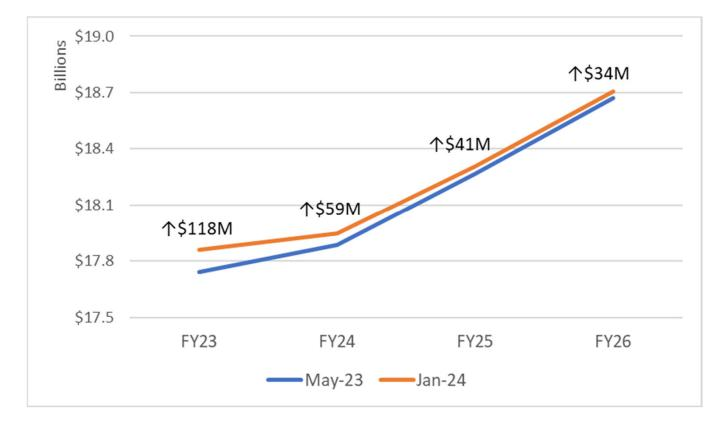


- GF/GP revenue estimate for FY2025 exceeds FY2024 "baseline" by around \$650M
- Room for about 4.9% growth in ongoing GF/GP budget
- Last year, gap was \$2.5B

Source: Research Council calculations based on Senate Fiscal Agency balance sheet projections and Executive Budget Book..



### January Revenue Estimates – School Aid Fund

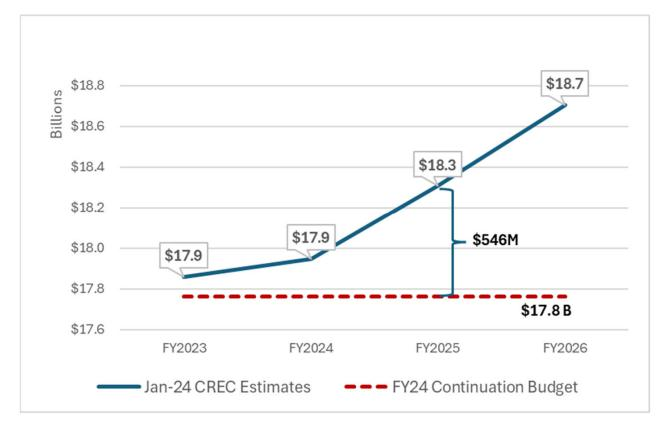


- Very modest upward adjustments in forecasted SAF revenue
- Up less than 1 percent in each year

Source: January 2024 CREC Final Summary.



### School Aid Fund: \$550M Ongoing Surplus

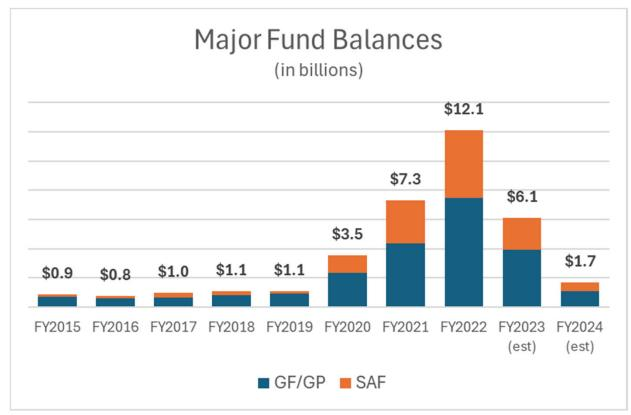


- SAF revenue estimate for FY24 exceeds baseline spending around \$550M
- Room for around 3% growth in ongoing SAF budget
- Last year, gap was \$1.3B

Source: Research Council calculations based on Senate Fiscal Agency balance sheet projections and Executive Budget Book..



# State's "Money in the Bank" Has Fallen



Both GF/GP and SAF projected year-end balances are down from the unprecedented levels realized over the previous four fiscal years.

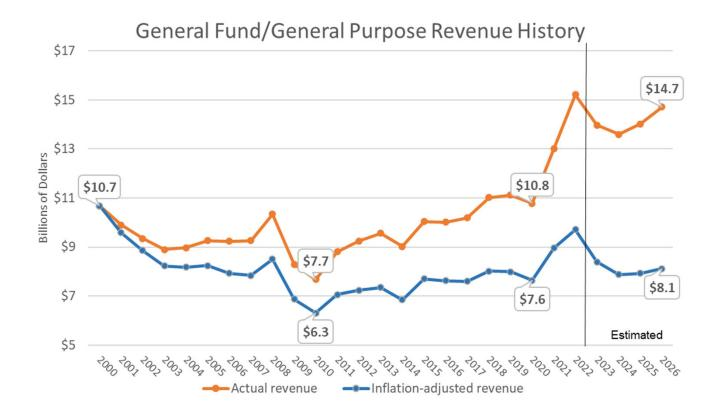
FY24 Year-End Balance Estimates:

- GF/GP: \$1.1B
- SAF: \$564M

Source: State of Michigan Comprehensive Annual Financial Reports and House Fiscal Agency projections.

CITIZENS RESEARCH COUNCIL OF MICHIGAN

### Perspective: Inflation-Adjusted GF/GP Still Down



After climbing out of a two-decade hole, GF/GP revenue is expected to grow by close to \$4B between FY2020 and FY2026

Still, adjusted for inflation, FY2026 revenue estimate is still down by 24% from FY2000

Source: Research Council calculations from Senate Fiscal Agency data. Inflation adjustment uses Detroit CPI-U data.



# FY2025 Executive Budget Highlights

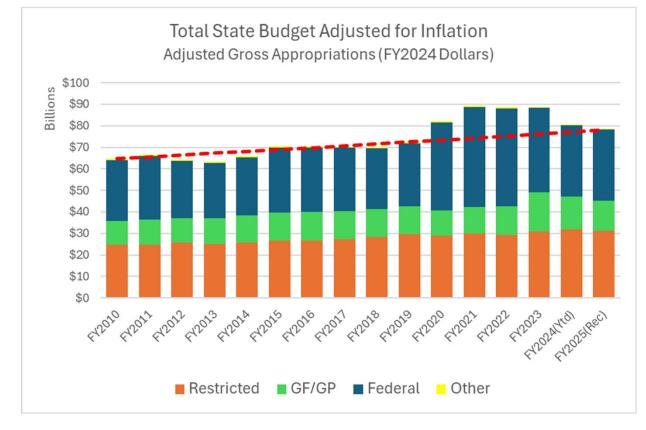


## Summary of Changes – GF/GP and SAF

	FY2024	FY2025	\$ Chg	% Chg
Total Appropriations	\$80.7B	\$80.7B	\$36M	0.1%
General Fund/General Purpose				
Ongoing Appropriations	\$12.8B	\$13.6B	\$885M	6.9%
One-Time/Supplementals	\$2.4B	\$669M	-\$1.8B	-72.5%
School Aid Fund				
Ongoing Appropriations	\$17.8B	\$18.2B	\$459M	2.6%
One-Time/Supplementals	\$1.6B	\$708M	-\$921M	-56.6%



### Perspective on Recent Budget Growth



Source: Research Council analysis of Senate Fiscal Agency and House Fiscal Agency data

- In actual dollars, FY19 budget \$58B; by FY23 the budget grew to over \$85B
- Growth was largely driven by huge influx of federal revenue as well as one-time spending out of state fund balances
- Proposed FY25 budget returns to pre-COVID trend



# **Education Budget Highlights**



## Background – Context for Executive Budget

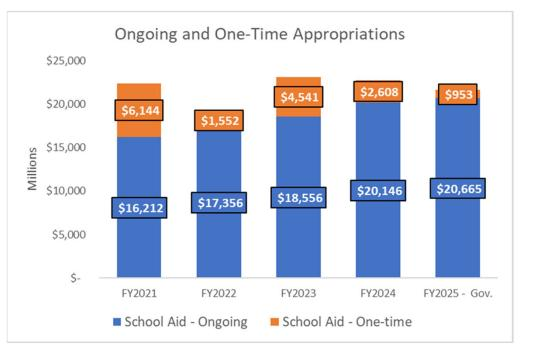
- Student academic performance and well-being
  - Serious performance lags across many measures, especially for low-income students
  - Pandemic's profound negative impacts on K-12 learning and achievement
  - On top of academic struggles, student mental health challenges persist
- Return to "normal" revenue growth for School Aid Fund
- School Aid Fund surpluses (one-time and ongoing) largely exhausted
- End of one-time federal ESSER funding in December
  - Statewide: 7% of total General Fund spending (\$1,000 per student) in FY2023
  - Impact of funding cliff varies at individual district level
- FY2025 proposal builds on previous budget priorities
  - Design, develop, and implement a free, universal PreK-14 public education system
    - Expand access to free, publicly-funded PreK programs to all 4-year-olds (remove income eligibility)
    - Expand access to free community college to graduating high school students
  - Provide differentiated funding to meet unique needs of students "at-risk", special education, English learners



## **Big Picture: K-12 Appropriations**

#### • Return to "normal" budget

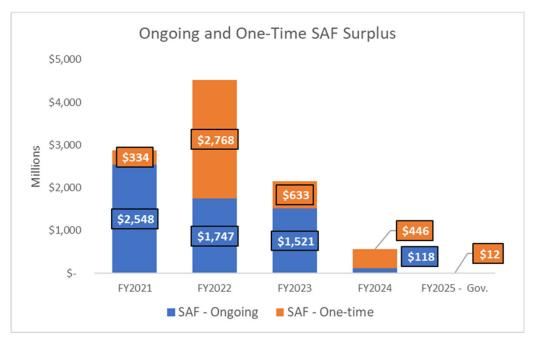
- Ongoing SAF revenue growth slows
- Ongoing K-12 spending (all funds) up 3% in FY2025 compared to 9% in FY2024 (chart)
- Total K-12 budget declines 4% in FY2025
- Spend down of SAF surplus
  - One-time appropriations of \$953M in FY2025
    - Down from \$4.5B in FY2023
  - Federal funds appropriated in FY2021, but spent in years since



Source: Research Council calculations from Senate Fiscal Agency and House Fiscal Agency documents

## Big Picture: SAF Budget Surplus Spend Down

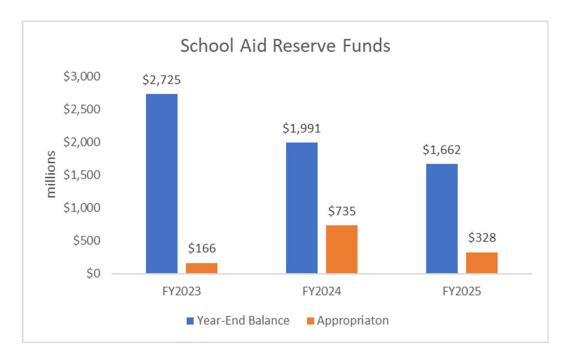
- FY2022 \$4.5B combined surplus
  - Exhausted in FY2025 (chart)
- Ongoing surplus is function of better-than-expected revenue growth during pandemic
  - These funds later programmed into budget for ongoing items
- One-time resources fueled by various federal stimulus actions and year-end budget surplus



Source: Research Council calculations from Senate Fiscal Agency and House Fiscal Agency documents

## Some Spending Covered by Reserve Funds

- Deposits of \$2.9B one-time SAF across various "reserve" funds in FY2022/FY2023
  - New "rainy day" fund (\$450M)
  - School infrastructure (\$475M)
  - Declining enrollment (\$314M)
- Reserve funds appropriated over several years
  - \$328M in FY2025
  - \$1.6B remaining FY2025 (chart)



Source: Research Council calculations from Senate Fiscal Agency and House Fiscal Agency documents

### **FY2025 Ongoing SAF Appropriations** *K-12, community colleges and universities*

- Overall, K-12 appropriations would see an inflationary increase
  - Reminder: year-over-year ongoing SAF revenue increase of \$370M
  - Below surface, budget includes several spending increases that hinge on change to pension funding law
    - Redirects \$632M current dedicated funding for retiree health liabilities to other budget priorities
- Higher education
  - 2.5% increase in operational funding for community colleges; 100% SAF
  - Current-year SAF amount for universities, plus \$94M GF to SAF shift

	School Aid Fund (millions)			
	K-12 Univ. a		niv. and CC	
FY24 Ongoing Approps.	\$	16,665	\$	948
Increases - Ongoing Funding	\$	993	\$	108
Decreases - Ongoing Funding	\$	(659)	\$	(44)
Baseline Adjustments	\$	102	\$	(2)
FY25 Exec. Budget	\$	17,101	\$	1,011
\$ Change	\$	437	\$	63
% Change		2.6%		6.6%

Note: Table excludes appropriations identified as "one-time" for FY2025 Source: Research Council calculations from Senate Fiscal Agency and House Fiscal Agency documents

### School Employee Retirement System Proposal

- Two Components of Michigan Public School Employees Retirement System (MPSERS)
  - Pension \$35B unfunded liabilities (64% funded) as of 9/30/22
    - Scheduled to be fully funded by 2038
  - Retiree Health \$89M unfunded liabilities (99% funded) as of 9/30/22
    - Projection: 100% funded by FY2025, therefore no amortization payment required
- Current MPSERS "funding floor" provision added in PA 181 of 2018
  - Annual payments for unfunded liabilities (pension and retiree health) no less than prior year until ALL liabilities "fully paid"
    - As a result, actual contribution amounts for retiree health well-above actuarially-determined amounts since FY2020; pay-off unfunded liabilities much sooner
  - Proposal seeks state law change to reduce contributions for retiree health component above amount needed for 100% funding
    - This effectively "frees up" \$670M in FY2025 budget



# **MPSERS Proposal - Budget Impacts**

- Governor requesting statutory change to apply funding floor provision to **each separate component** of MPSERS unfunded liability (pension and retiree health)
  - Reduces state's portion of the unfunded liability payment by \$670M in FY2025 (table)
  - Redirects these SAF "savings" to other areas of the budget
- Required employer contributions for unfunded liabilities: no statutory change requested
  - State law caps employer contributions at 20.96% of payroll (pension and retiree health combined)
  - \$94M appropriation to reduce employer contribution to 20% of payroll
- Required employee 3% contribution for retiree health: no change

Summary of Change (in millions)								
	Pension UAAL Contribution	OPEB UAAL Contribution	Total UAAL Contribution	Employer Payroll	Capped Employer Share	State Share	Sec. 147c (K-12 and Libraries)	Sec. 201(5) (Community Colleges)
FY25, <u>without</u> statutory change	\$3,273.2	\$679.8	\$3,953.0	\$10,410.9	\$2,182.1	\$1,770.9	\$1,671.1	\$99.8
FY25 Executive Budget	\$3,273.2	\$10.4	\$3,283.6	\$10,410.9	\$2,182.1	\$1,101.5	\$1,039.4	\$62.1
Difference	\$0.0	\$ (669.4)	\$ (669.4)	\$0.0	\$0.0	\$ (669.4)	\$ (631.7)	\$ (37.7)

Source: FY2025 Executive Budget Recommendation

### K-12 Budget Highlights Base funding

- Foundation allowance per-pupil grant funds general operations
  - \$241 increase (2.5%) to \$9,849 per-pupil
  - For FY2025, cyber schools would receive 80% of base foundation (\$7,879); these 16 schools did not an increase in FY2024 (\$9,150)

#### Declining student enrollment

- Estimated 0.4% decline in FY2025 and 0.5% decline in FY2026
- Experiences vary considerably across 836 local districts/charter schools
  - Fewer students = fewer foundation dollars
- \$71M for enrollment stability payments (same as FY2024)
  - Additional foundation allowance based on 50% of year-over-year student decline

## K-12 Budget Highlights Student-specific funding elements

#### Students "at-risk" of academic failure

- 2.5% increase to "at-risk" formula allocation total \$976M (up from \$525M in FY2022)
- Opportunity Index (poverty concentration) used to allocate funds; districts serving the neediest students receive larger per-student allotments
  - Target per-student funding weight 35% of foundation allowance (currently prorated)

#### Special education students

- Full-funding of special education student foundation allowance PLUS required Headlee percentages
- New \$124M categorical grant to account for special education costs not currently covered by dedicated revenues (replaces current \$74M ISD millage equalization)



## K-12 Budget Highlights Student-specific funding elements

- English language learners (ELL)/isolated districts
  - Increases ELL student funding weights by 7.5% (up to \$1,097 per student)
  - Increases funding for isolated districts by 7.5%
- High poverty students
  - *New* \$90M competitive grant program to address academic, socialemotional, physical needs of children receiving food stamps/cash assistance
  - Estimated 375,000 children qualify for food stamps statewide
  - These students currently qualify for per-pupil "at-risk" payments, but new funding will not be distributed on a per-pupil basis



# Universal PreK Proposal – Budget Impacts

- Goal 75% of Michigan 4-year-olds enrolled in publicly-funded preschool by 2027
  - Currently, 40% are enrolled across various programs (Great Start, Head Start)
  - Michigan will need to enroll additional 40K children in publicly-funded preschool to reach 75% goal
  - Estimated capacity of existing public programs additional 6,800 children
- FY2025 funding items expand access AND capacity for Great Start Readiness Program (GSRP)
  - Removes current income criteria for GSRP eligibility, but maintains requirement for programs to prioritize low-income student enrollment
    - \$64M for additional 6,800 GSRP slots within existing providers
    - \$43M to increase full-day per-child allocation from \$9,608 to \$10,342
    - \$35M (one-time) for preschool start-up grants to expand capacity



## K-12 Budget Highlights – One-Time Funding

80% of FY2025 one-time appropriations previously funded

One-Time Funding	Total	Previous
Literacy supports – grants to improve literacy instructional practices	\$155M	No
MI Kids Back on Track – tutoring grants to address unfinished learning	\$150M	Yes
Mental Health – per-pupil payments for student mental health and safety	\$150M	Yes
<b>Grow-Your-Own</b> – grants to encourage existing school support staff to pursue initial teacher certification	\$50M	Yes
GSRP Start-Up Grants – expand capacity of PreK service providers	\$35M	Yes
FAFSA Completion – grants to increase financial aid application completion	\$40M	Yes
TOTAL – one-time appropriations	\$953M	\$762M



# Big Picture Takeaways for K-12 Schools

- FY2025 proposal sets new base K-12 budget going forward now that previous budget surplus has been exhausted
  - 2.5% growth of foundation allowance and other base funding items (e.g., at-risk, special education)
- Key component pension "funding floor" law change
  - Change frees up \$632M SAF on full-year basis for other K-12 items
  - Used to fund increases for existing programs, fund new programs, and convert some one-time items into ongoing appropriations
  - Without immediate effect, law change would generate one-half of savings

# **General Budget Highlights**



### GF/GP Budget: "One-Time" Funding

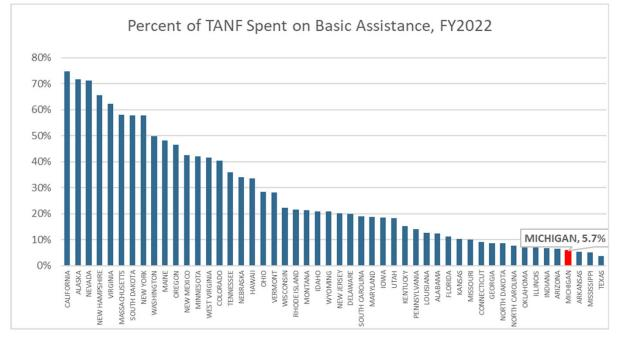


Source: House Fiscal Agency analyses of enacted budgets and Executive Budget book detail.

- As with the overall budget, Governor's GF/GP recommendation is marked a shift in appropriations from one-time to ongoing needs
- FY24 GF/GP Budget
  - \$15.6B total
  - \$12.8B ongoing
  - \$2.8B one-time
- FY25 GF/GP Proposed
  - \$14.3B total
  - \$13.7B ongoing
  - \$669M one-time



### **TANF Dollars Redirected to Assistance Programs**



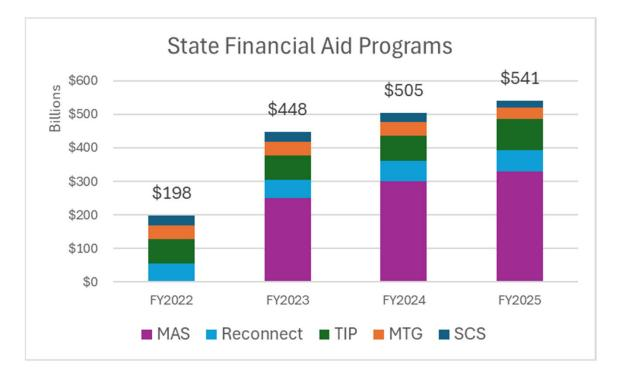
Source: U.S. Health and Human Services TANF expenditure data for FY2022

FY2022 U.S. Average = 39.8%

- Budget proposes to replace \$167.8M in federal Temporary Assistance for Needy Families (TANF) funding for college scholarships and DHHS administration with GF/GP
- TANF is redirected to more traditional social welfare uses:
  - o \$64M for child care enhancements
  - \$35M to increase cash assistance payments to low-income families by 35%
  - \$10M to support \$100 monthly increase in assistance for young children under six
  - \$30M to increase emergency crisis assistance
  - \$24M for a Prenatal and Infant Support Program



### **Increased Support for Financial Aid Programs**



Source: House Fiscal Agency analyses of enacted budgets and Executive Budget book detail.

\$30M increase for Michigan Achievement Scholarships

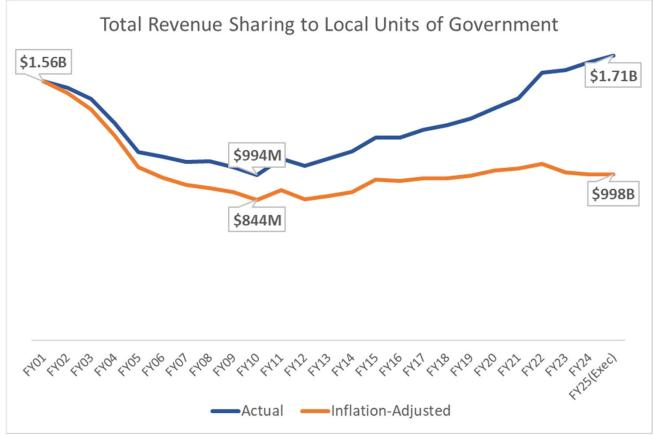
- Community College Guarantee would provide full coverage for tuition for any future MI high school graduate
- Plus \$1,000 for income-eligible students for other costs (e.g. housing)

\$20M increase for Tuition Incentive Program for Medicaid-eligible students

On the other end, proposal begins phase out of State Competitive Scholarships and Michigan Tuition Grants



## Local Revenue Sharing

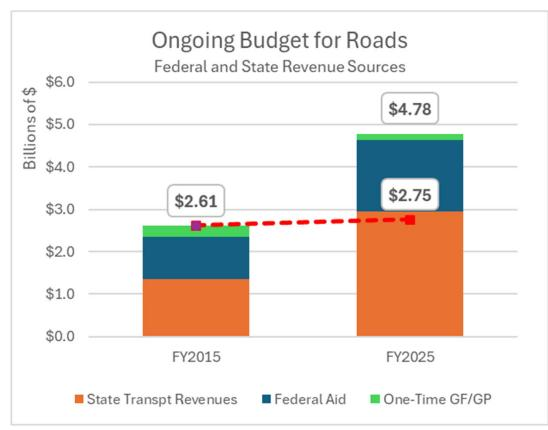


Statutory (discretionary) revenue sharing:

- 5% ongoing increase for all local units of government (\$27.5M)
- One-time increase equivalent to 5% growth (\$27.5)
  - 2% for public safety
  - 3% local fiscal recovery fund incentive



### What About the Roads?



- Governor's Budget includes over \$4.7B for road construction and maintenance projects
  - That includes \$150 million in one-time funding to support federal aid matching requirements and local bridge and culvert projects
- Chart examines changes in appropriations for road projects over the last decade
  - Total funding has increased by 83% due to 2015 road funding reforms and increased federal support
  - However, highway construction inflation has eaten away most of this increase
  - Final \$700M of Governor's \$3.5B bonding plan is due for release

Source: Research Council analysis of FY2015 enacted budget and FY2025 Executive recommendation. Dotted red line adjusts spending for road construction inflation as measured by National Highway Construction Cost index.



### **Tax Policy Proposals**

- Research and Development Tax Credit (\$100M): tax credit for companies engaged in qualified research and development efforts
- Caregivers Tax Credit: credit of up to \$5,000 for caregiving expenses on behalf of aging or sick relatives

<b>GF/GP</b> Revenue Foregone	FY2024	FY2025	FY2026
R&D Tax Credit			\$100M
Caregivers Tax Credit	\$22.5M	\$37.5M	\$37.5M
Total Revenue Loss	\$22.5M	\$37.5M	\$137.5M

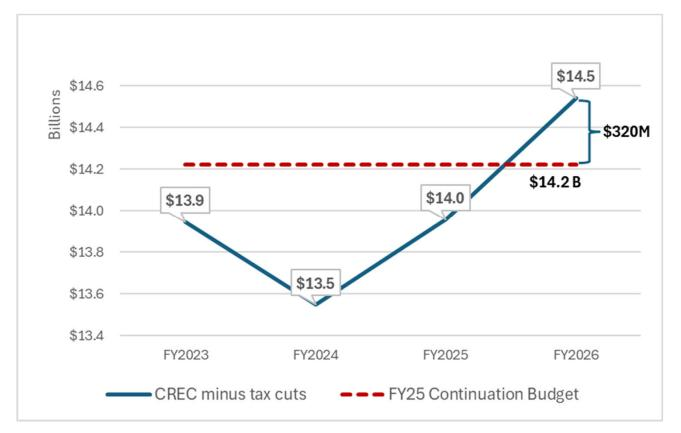


# Long-Term Budget Outlook

### Michigan Budget Looks "Normal" Again



### GF/GP: Room for Only Inflationary Growth



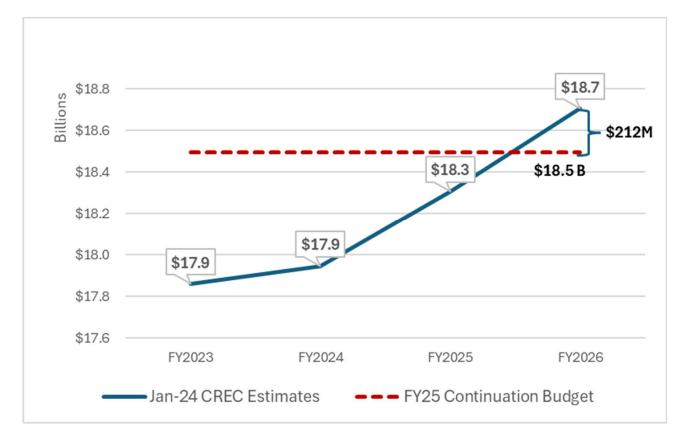
Room for only 2.3 percent GF/GP ongoing budget growth in FY26

GF/GP fund balance would largely disappear by the end of FY25

Source: Research Council calculations Senate Fiscal Agency balance sheet projections and Executive Budget Book..



### SAF: Only Room for 1% Growth in FY26



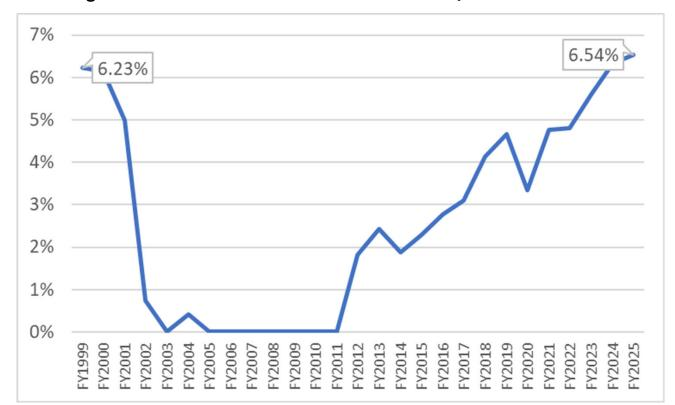
Room for very modest budget growth in FY26 of around \$212M (just over 1 percent)

SAF fund balances would be largely eliminated by end of FY25

Source: Research Council calculations Senate Fiscal Agency balance sheet projections and Executive Budget Book..



### Another \$100M Increase in Rainy Day Reserves



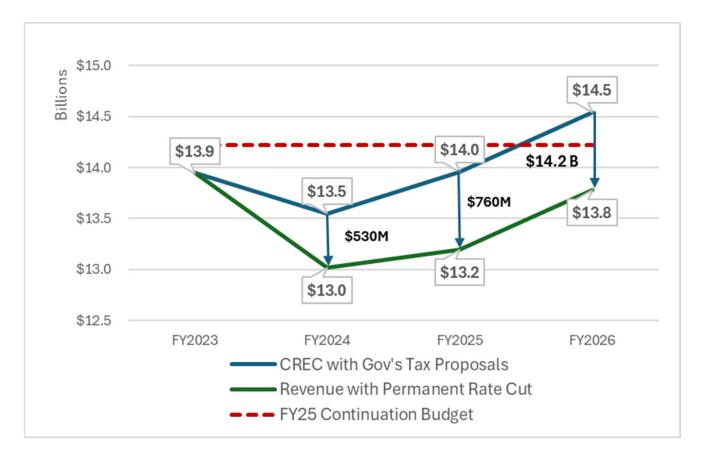
Budget Stabilization Fund as a Percent of Total GF/GP and SAF Revenue

Budget Stabilization Fund would grow by \$100 million in FY25, bringing balance to over \$2.2B by the end of the fiscal year

Reserves would equate to over 6.5% of combined GF/GP and SAF revenue, exceeding previous peak in FY99



### What About the Income Tax Rate?



- If courts rule income tax rate cut should be permanent, FY24 GF/GP revenue falls \$530M, and revenue falls by \$760M annually thereafter
- \$1.3B budget hole across both FY24 and FY25 would immediately necessitate major budget revisions

# **Citizens Research Council of Michigan**

Publications are available at: <u>www.crcmich.org</u>

Follow Us on X (Twitter): @crcmich

Become a Fan on Facebook: www.facebook.com/crcmich





Connect with us on LinkedIn:

www.linkedin.com/company/citizens-research-council-of-michigan

Follow us on Instagram



Providing Independent, Nonpartisan Public Policy Research Since 1916

