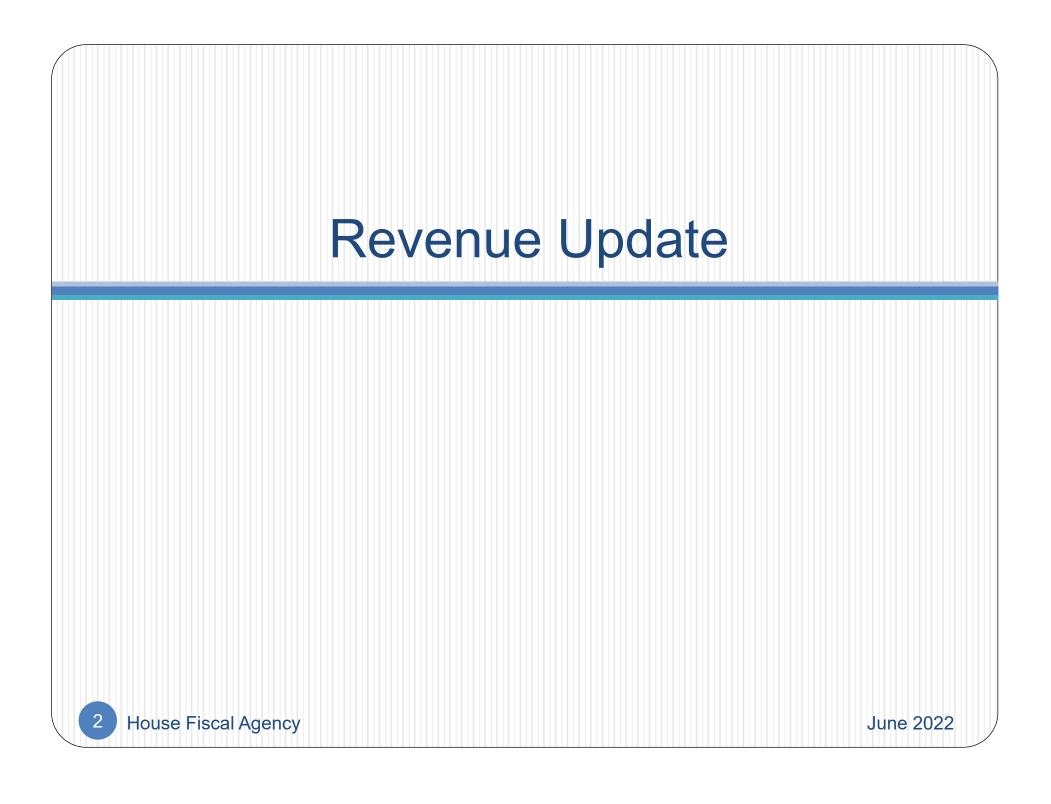
State Budget Update

Jacqueline Mullen, Senior Fiscal Analyst Emily Hatch, Fiscal Analyst House Fiscal Agency

June 9, 2022





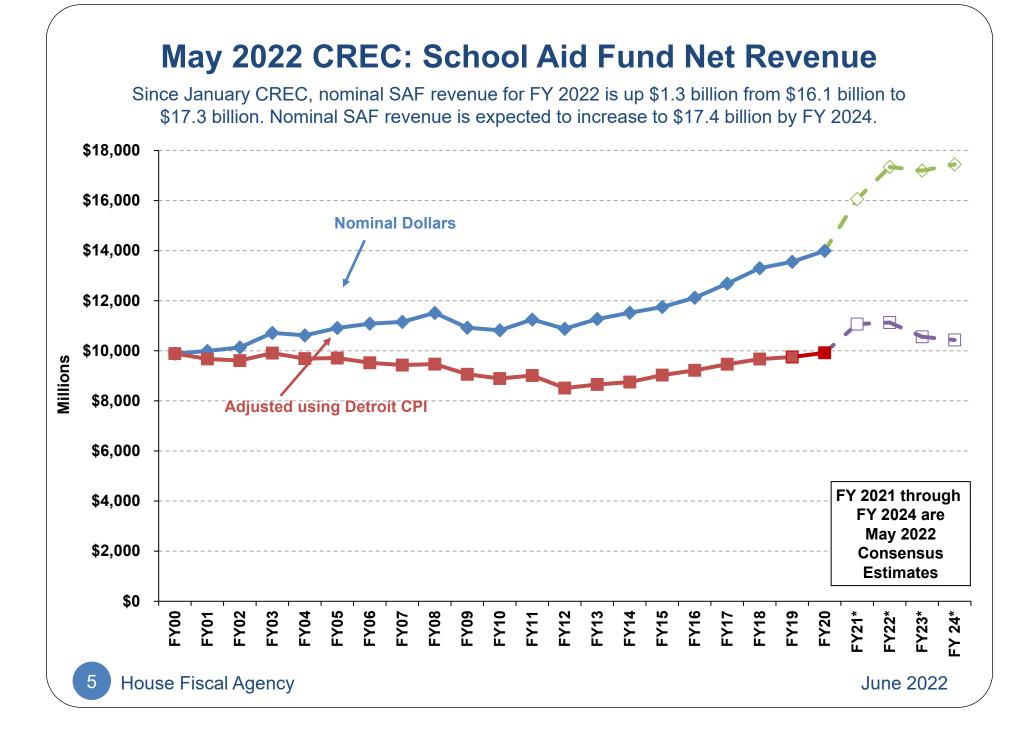
May 2022 Consensus Revenue Estimates								
	(Dollars in Millions)							
		FY 202 ²	1-22			FY 2022	-23	
		\$ Chg from	\$ Chg from	%Chg from		\$ Chg from	\$ Chg from	%Chg from
	Total	Jan 22	FY 21	FY 21	Total	Jan 22	FY 22	FY 22
School Aid Fund	\$17,340.6	\$1,262.4	\$1,284.2	8.0%	\$17,195.3	\$948.7	(\$145.3)	(0.8%)
General Fund/ General Purpose								
(GF/GP)	<u>\$14,179.7</u>	<u>\$1,730.0</u>	<u>\$1,176.0</u>	<u>9.0%</u>	<u>\$13,973.5</u>	<u>\$1,081.4</u>	<u>(\$206.2)</u>	<u>(1.5%)</u>
Total Revenue	\$31,520.3	\$2,992.4	\$2,460.2	8.5%	\$31,168.8	\$2,031.1	(\$351.5)	(1.1%)

May 2022 Consensus Revenue Estimates

(Dollars in Millions)

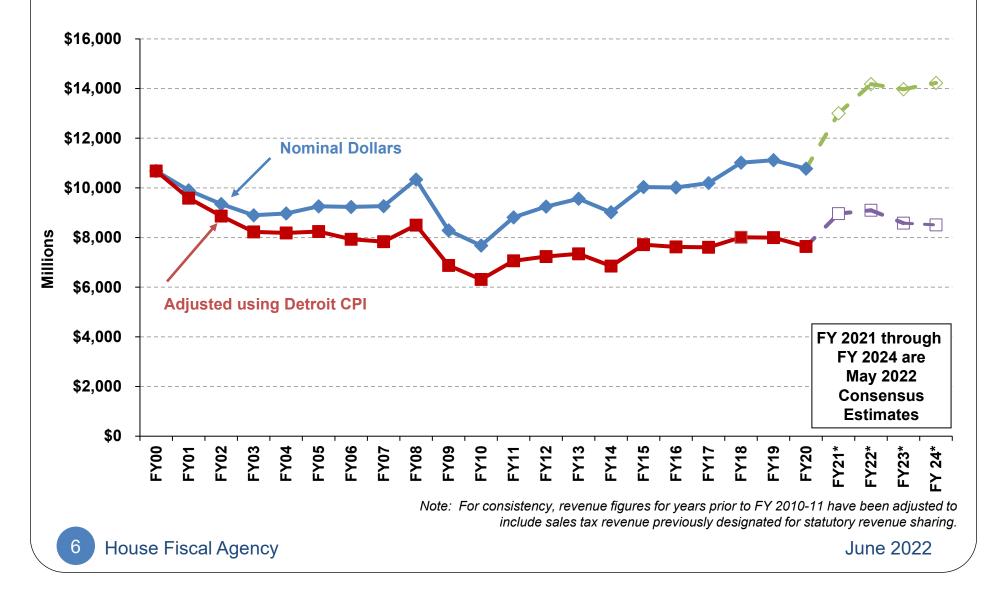
	FY 2023-24			
		\$ Chg	\$ Chg	%Chg
		from	from	from
	Total	Jan 22	FY 23	FY 23
School Aid Fund	\$17,444.9	\$887.2	\$249.6	1.5%
General Fund/ General Purpose				
(GF/GP)	<u>\$14,228.9</u>	<u>\$914.6</u>	<u> \$255.4</u>	<u>1.8%</u>
Total Revenue	\$31,673.8	\$1,801.8	\$505.0	1.6%

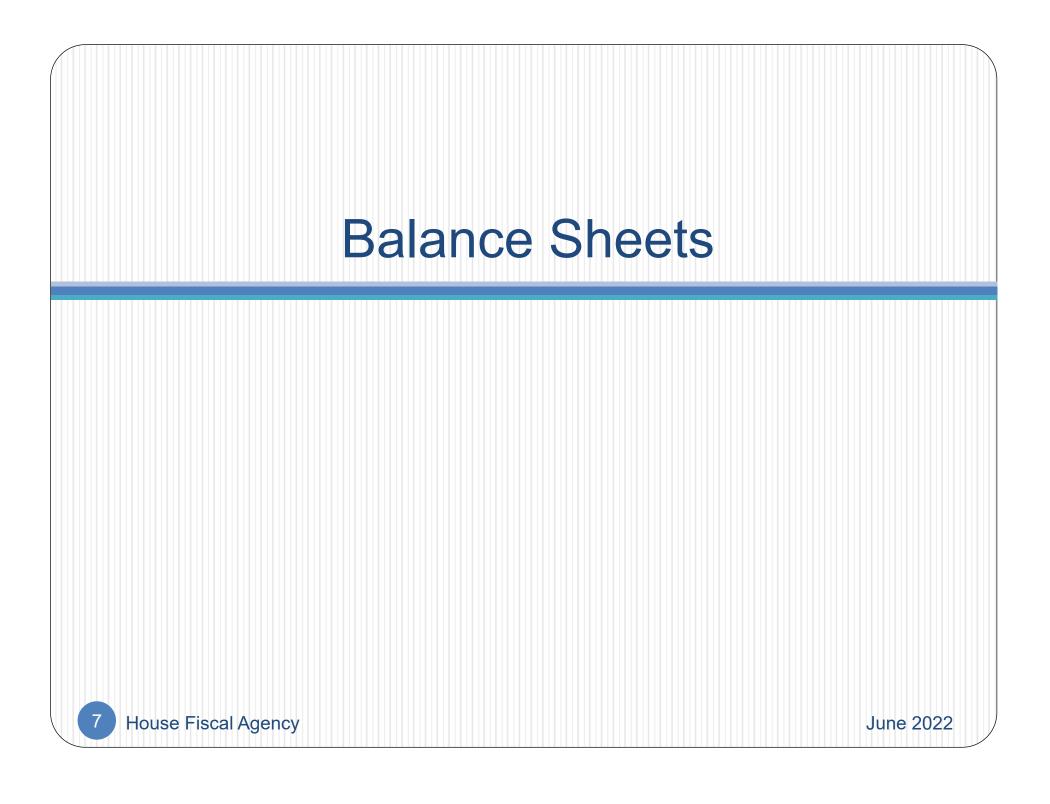
4



May 2022 CREC: GF/GP Net Revenue

Nominal GF/GP revenue was previously expected to decline in FY 2022 to \$12.4 billion. May CREC revises to continue the increase in FY 2022 to \$14.2 billion.





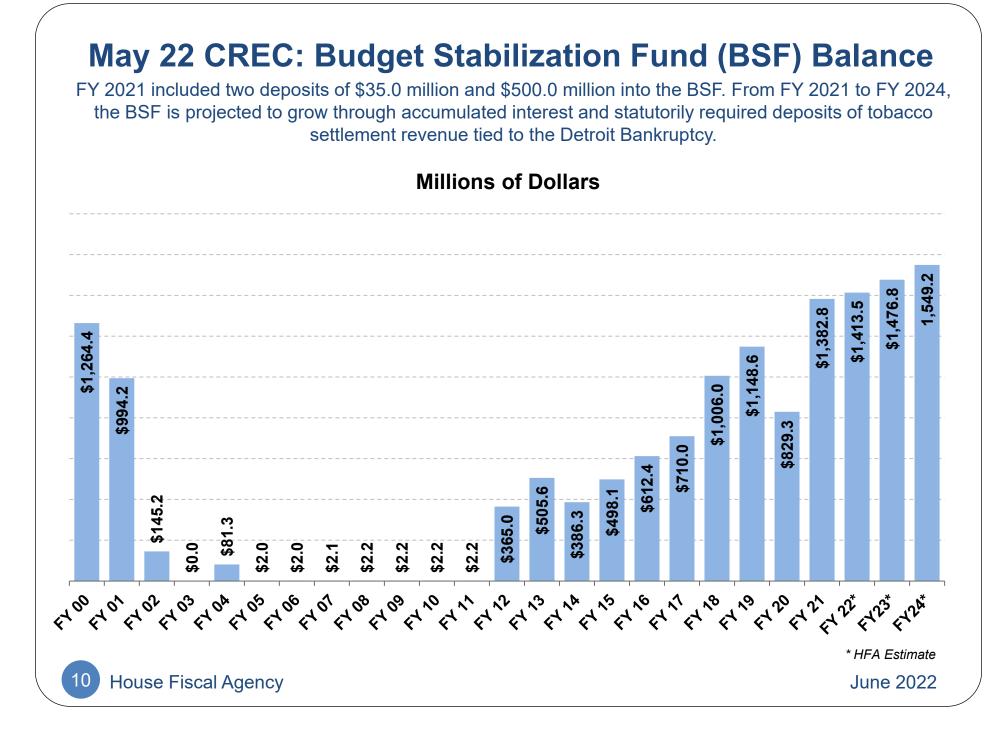
May 2022 CREC: School Aid Fund Balance Sheet

	FY 2021-22	Baseline FY 2022-23
BEGINNING BALANCE	\$2,922.3	\$5,050.3
REVENUE		
School Aid Fund (SAF) Revenue: Jan. 2022 CREC	\$16,078.2	\$16,246.6
SAF Revenue: May 2022 CREC Adjustment	\$1,262.4	\$948.7
General Fund/General Purpose (GF/GP)	\$91.4	\$50.0
Other Restricted Funds	\$86.5	\$91.5
Federal Funds	<u>\$2,393.2</u>	<u>\$2,274.2</u>
TOTAL REVENUE	\$19,911.7	\$19,611.0
EXPENDITURES		
School Aid (Adj for lapses/consensus revisions)	\$16,990.9	\$16,458.3
Community Colleges	\$431.4	\$432.7
<u>Higher Ed</u>	<u>\$361.4</u>	<u>\$347.9</u>
TOTAL EXPENDITURES	\$17,783.7	\$17,238.9
TOTAL ENDING BALANCE	\$5,050.3	\$7,422.4

May 2022 CREC: General Fund Balance Sheet

	FY 2021-22	Baseline FY 2022-23
BEGINNING BALANCE	\$4,362.8	\$5,213.1
REVENUE		
General Fund (GF/GP) Revenue: Jan. 2022 CREC	\$12,449.7	\$12,892.1
GF/GP Revenue: May 2022 CREC Adjustment	\$1,730.0	\$1,081.4
Revenue Sharing	<u>(\$500.3)</u>	(\$490.5)
<u>Other</u>	<u>(\$2.6)</u>	<u>(\$2.6)</u>
TOTAL REVENUE	\$13,676.8	\$13,480.4
EXPENDITURES		
Initial Ongoing/Baseline Est.	\$10,953.0	\$11,466.7
One-time Appropriations	\$723.1	\$0.0
Economics/Caseload	(\$309.9)	(\$208.2)
GF/GP to School Aid	\$91.4	\$50.0
Supplementals/Other	<u>\$1,368.9</u>	<u>\$19.5</u>
TOTAL EXPENDITURES	\$12,826.6	\$11,328.0
TOTAL ENDING BALANCE	\$5,213.1	\$7,365.5

9



FY 2022-23 Major Funding Increases



Teacher Recruitment/Retention Plan

	Exec Rec	House	Senate
Retention Bonus	\$1.5 billion	N/A	N/A
Scholarships	\$300.0 million	\$71.0 million	N/A
Student Teachers	\$150.0 million	\$150.0 million	\$25.0 million
Grow Your Own	\$150.0 million	\$214.0 million	N/A
New Teacher Programs	\$100.0 million	N/A	N/A
Innovation Grants	\$75.0 million	N/A	N/A
Troops to Teachers	N/A	\$50.0 million	N/A
CTE Recruitment	N/A	\$14.0 million	N/A
Teach for America	N/A	\$20.0 million	N/A
TOTAL	\$2.3 billion	\$519.0 million	\$25.0 million

Mental Health Plan

	Exec Rec	House	Senate
TRAILS	\$150.0 million	N/A	\$10.0 million
Wraparound Services	\$120.0 million	\$30.0 million	N/A
ISD Mental Health Services	\$50.0 million	\$40.0 million	N/A
Screening Tools	\$25.0 million	\$10.0 million	N/A
Capacity Building	\$5.0 million	\$5.0 million	N/A
School-Based Health Centers	\$11.0 million	\$30.0 million	\$15.0 million
SMART Internship	N/A	\$20.0 million	\$15.0 million
TOTAL	\$361.0 million	\$135.0 million	\$40.0 million

School Safety Plan

	Exec Rec	House	Senate
School Safety Grants	\$51.0 million	\$227.5 million	\$10.0 million
Cross-System Intervention	\$15.0 million	N/A	N/A
School Resource Officers	N/A	\$50.0 million	N/A
Risk Assessments	N/A	\$16.0 million	\$15.0 million
ISD Coordinators	N/A	\$8.4 million	N/A
Health/Safety Commission	N/A	\$2.0 million	N/A
Navigate 360	N/A	\$1.9 million	\$1.9 million
Critical Incidence Mapping	N/A	N/A	\$10.0 million
TOTAL	\$66.0 million	\$305.8 million	\$36.9 million

14

Other Proposed Increases (pre-May CREC)

	Exec Rec	House	Senate
Foundation Allowance	\$9,135 (\$580.0 million)	\$9,000 (\$408.0 million)	\$9,150 (\$630.3 million)
At-Risk	\$222.0 million	N/A	N/A
Special Education	\$150.0 million	\$210.0 million	N/A
GSRP	\$68.0 million	\$26.5 million	N/A
Before/After School Programs	\$50.0 million	\$50.0 million	N/A
School Infrastructure	\$1.0 billion deposit	N/A	N/A
MPSERS UAAL Additional Payment	N/A	\$1.7 billion	N/A
MPSERS Reserve Fund	N/A	\$425.0 million deposit	N/A

15

Other Proposed Increases (cont.)

	Exec Rec	House	Senate
Learning Pods	N/A	\$56.2 million	N/A
Rural Transportation	N/A	\$50.0 million	N/A
Consolidated District Debt	N/A	N/A	\$500.0 million
Learning Loss	\$285.0 million (supplemental request from June 1, 2022)	N/A	\$70.0 million



house.mi.gov/hfa/schoolaid.asp

